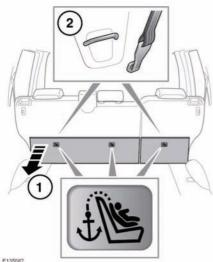
Child safety

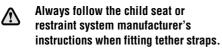


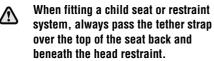
- 1. Fold down the cover to access the tether anchorages.
- 2. Attach the tether strap hook.

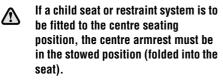


WARNING:

Child restraint anchorages are designed to withstand only those loads imposed by correctly fitted child restraints. Under no circumstances are they to be used for adult seat belts, harnesses or for attaching other items or equipment to the vehicle.







INSTALLING TETHER ANCHORAGE CHILD RESTRAINTS

- **1.** Install the child restraint securely in one of the rear seating positions.
- 2. Pass the tether strap over the seat back and beneath the head restraint
- **3.** Attach the tether strap hook to the tether anchor point on the back of the seat. Ensure that the tether strap hook is facing the correct way (see illustration).
- **4.** Tighten the tether strap according to the manufacturer's instructions.

BOOSTER SEATS

In a situation where a child is too large to fit into a child safety seat but is still too small to safely use just the three point belt, a booster seat is recommended for maximum safety. Follow the manufacturer's instructions for fitting and use, then adjust the seat belt to suit.